Bible 101

Lesson 2 - God Makes Man and Woman

Genesis 2:3-25

Key Verse


Genesis 2:7, "And the Lord God formed man of the dust of the ground and breathed into his nostrils the breath of life, and man became a living being."

Key Points

- 1. God made man of the dust of the ground. He made him in His image.
- 2. God made a beautiful garden for man to live in and planted it with everything he needed.
- 3. Adam was to keep and tend the garden.
- 4. God told Adam not to eat of the tree of the knowledge of good and evil. If Adam disobeyed he could die.
- 5. God brought the animals to Adam for Adam to name.
- 6. God made a helper for Adam and gave him Eve as his wife.




God Makes People Genesis 1, 2





Adam and Eve lived in a beautiful garden that God had made for them. There were animals, fruits, flowers -- all sorts of wonderful things for Adam and Eve to enjoy.

is for Adam,
The very first man.
God made him and Eve As a part of His plan.




Last of all, God made a man, Adam, and a woman, Eve. God looked at all He had made and saw that it was very good.

Genesis 1:26-31



Adam and Eve lived in the garden. Adam gave names to all the animals.

Genesis 2:19




Trees God Made

Adam and Eve

Genesis 1:26 - 2:25


In the beautiful garden God made for Adam and Eve, He put trees with delicious fruit growing on them.

Color the picture. Then paste the fruit-flavored cereal circles your teacher gives you on the trees as fruit.





For the Teacher: Provide colorful fruit-flavored cereal circles to paste on the trees. As the children paste and color, talk about other wonderful foods God made. Help the children to thank God for good food.




When God was creating He made a special garden which was called the Garden of Eden.

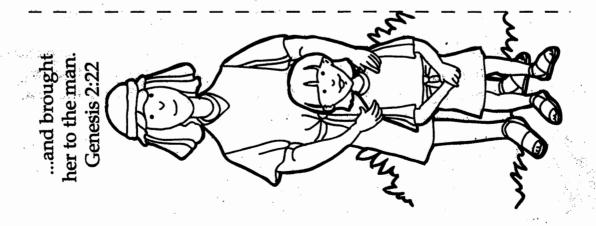
Genesis 2:8-10



olor a picture of the first family that God made. Then draw a picture of your own family.

The Lord God made a woman...





Yame	
100110	

To discover the secret message, you must first fill in the blanks in the story below. Then put the circled letters in the appropriate blanks of the puzzle.

SECRET MESSAGE:

123 4536 457 8 7 9810 84516

AND ___ SAID, "LET US MAKE A ____ LET US MAKE HIM

IN OUR ___ IMAGE, AFTER OUR LIKENESS, TO RULE OVER

THE _____ AND ALL THE LIVING _______

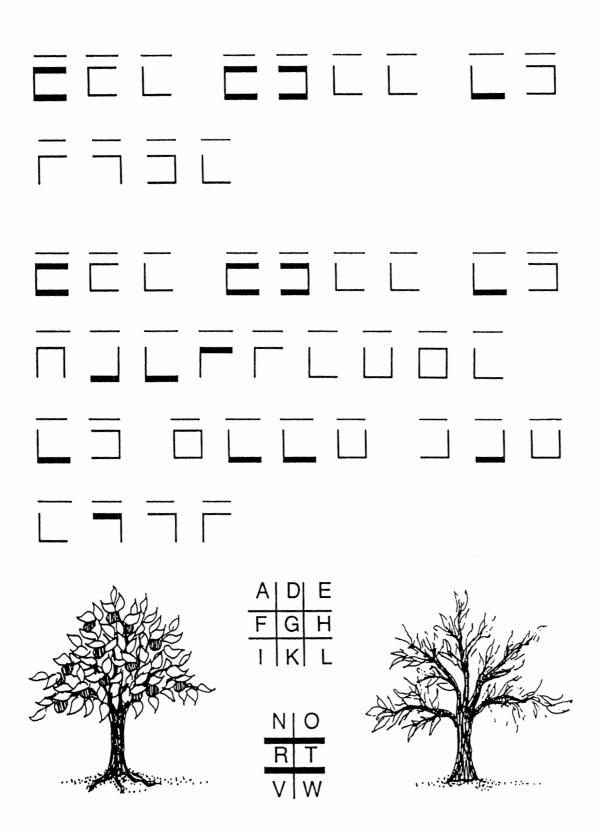
IN \bigcirc ." SO GOD TOOK \bigcirc FROM THE \bigcirc AND \bigcirc 9

MADE A \bigcirc ___. HE NAMED THE MAN \bigcirc ____.



2. The Garden of Eden

Use the code to find the names of two special trees in the Garden of Eden.



Which tree did God tell Adam and Eve not to eat from?

GARDEN OF EDEN DIRT SOUFFLÉ



"Then the Lord God planted a garden in the east, in a place called Eden" (Genesis 2:8a).

More fun than mud pies! Kids will delight in customizing their own mini-gardens.

- 1. Form groups of four to six. Give each group a quart jar with a lid, pudding mix, two cups of milk, chocolate sandwich cookies in a strong resealable plastic bag, a rolling pin, plastic spoons, and a clay pot. Set the animal crackers, gummy worms, and jelly beans on a table where all the groups will have access to them.
- 2. Have each group choose people to be Pudding Shakers and Cookie Crushers. Instruct the Pudding Shakers to pour the milk and pudding mix into the quart jar, tightly screw on the lid, and shake the jars for three minutes.
- 3. Meanwhile, have the Cookie Crushers roll the rolling pins over the sealed bags to make cookie-crumb "dirt."
- 4. When the pudding is made and the cookies are crushed, gather kids and do the Faith Booster below.
- 5. Invite each group to create a "Garden of Eden" in their clay pot. Let them layer the pudding and cookie dirt, help themselves to crackers and worms, and use the jelly beans as flowers.
- 6. When the gardens are complete, let kids admire each other's work. Then let each child "dig in" to the gardens, scoop a generous helping into a paper cup, and gobble!

FAITH BOOSTER

Ask:

- What do you know about the Garden of Eden? Read aloud Genesis 2:4-9. Ask:
- What do you think it would have been like to live in that garden?
- What's the most beautiful garden you've ever seen?

Let volunteers tell why Adam and Eve had to leave the garden. Explain that many people have looked for the Garden of Eden, but no one knows exactly where it was. Tell kids we can imagine what the Garden of Eden was like and we'll have some creative fun making Garden of Eden Dirt Soufflés.



SUPPLIES

- quart jars with lids
- instant chocolate
- □ milk
- chocolate sandwich cookies
- strong resealable plastic bags
- □ rolling pins
- plastic spoons
- new, small clay pots
- animal crackers
- ☐ gummy worms
- ☐ small jelly beans
- paper cups

pro Pointer

You may want to let kids spoon the leftovers into resealable bags and take the bags home.

God Makes Families

Genesis 2:20-24 and 4:1-2

MEMORY VERSE

The Lord God made a woman...and brought her to the man.

~ Genesis 2:22



WHAT YOU NEED

- page 12, duplicated
- crayons



BEFORE CLASS

Duplicate the pattern page for each child. For younger children, fold the pages on the

broken lines. Make a sample to show the children.



WHAT TO DO

- 1. Introduce the lesson by telling the story found in Genesis 2:20-24 and 4:1-2. Say, God made a man and called him "Adam." He made a woman who was named Eve. Then Adam and Eve had a son named Cain and another son named Abel. They were the very first family in the world. God makes families.
- 2. Show the children the sample.
- 3. Distribute a pattern page to each child.
- 4. Say the memory verse.
- 5. Have the children fold the page on the broken lines and color the pictures on the flaps. Say, Adam and Eve were the first people God made. They had two sons. They were the first family.
- 6. Have the children open the flaps and draw a picture of their own families inside.
- 7. When the pictures are finished, have the children show the pictures of their families. Practice the memory verse together. Ask, Can you point to Adam and Eve? Where are their sons? This is the first family God made.




EXTRA TIME

Provide magazine cut-outs of families. Have the children glue one or more of the cut-outs inside the folding picture.


THE CREATION GENESIS 1-2:3

Across 5. There was evening and there was _____. v. 8 6. God created the great _____ of the sea. v. 21 8. God made all the creatures that _____ along the ground, v. 25 9. God made two _____ lights. v. 16 12. God _____ the seventh day, v. 2:3 14. God created _____ in His own image. v. 27 15. God created man to rule over the fish of the . 16. In the beginning God created the _____ and the earth. v. 1 Down 1. The land produced plants and trees bearing _____. v. 12 2. God gave man and woman every _____ and tree. v. 29 3. God created man to rule over the _____ of the air. v. 26 4. God called the dry _____ land. v. 10 7. God created livestock and wild _____. v. 24 10. God saw all he had made and it was _____. v. 31 11. By the ____ day God had finished his work. v. 2:2 13. God separated the _____ from the darkness. v. 4 17. God told them to fill the ____ and subdue it. v. 28



Adam Genesis 2:15-22

 $\square \ \square \ \times \ \geqslant \ \triangleleft \ \square \ \triangleleft \ \trianglerighteq \ \supset \ \square \ \cup \ - \ \succ \ \times \ \cup \ Z$ $\supset O < > B & C O \supset O & I + > \Sigma$ \neg $Z \times Z \circ \geqslant \neg \square \circ \circ \square \sqcap \vdash \vdash$ OUDOZX> $\square \Vdash \square = \square = \square = \square = \square$ H L B G L M A O L D S C B $\square \ Z \ \square \ A > \square \ O \ O \ O \ Z \ \square$ $Z \in \Sigma \sqcup \sqcup \square \sqcup \square \sqcup \square \sqcup \square$



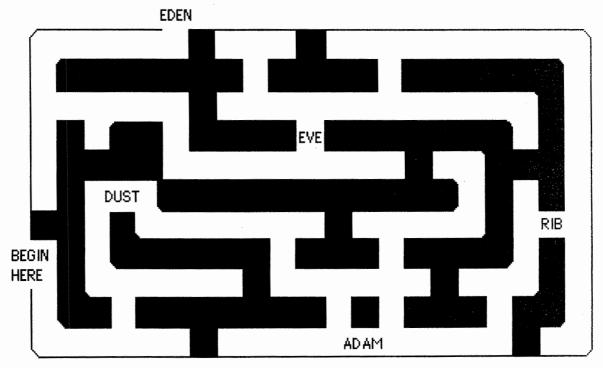
GOD MAKES ADAM AND EVE

(GENESIS 1:26-4:1)

VYL P Ι T L U M W M Α N L Η E L P Ι 0 T E R G Α T E E V W U U Ε M Α Ν A Η Ι V E R Ι N C ZR E A T E D R \mathbf{E} U D Ι M E D V D E E \mathbf{E} V Ι C D G R Р F Ν F A N 0 S G N Μ W 0 \mathbf{E} Ρ F М R Ι R Y Q J Y Μ T G D 0 Ν R C E Z S Ι Y Q T \mathbf{E} Q \mathbf{E} I F W S Ν D S T S E E K L R U Ν I 0 D Ν M A D M \mathbb{R} F C \mathbf{A} Ι A Y M W N 0 C \mathbf{E} G G Α Μ Ι 0 F U В Α 0 T T U G T J S D В \mathbf{F} N Ι В A Η S Y Α T S F R U Ι L T F U E U J U M Y S U R E S F В В R D Т ZD T Η R Ι В R Ι Η T R E \mathbf{E} F V U E

ADAM CREATED DECEIVED DOMINION DUST EVE FRUITFUL FRUIT GARDEN HELPER HUSBAND IMAGE LORD GOD MAN MOTHER MULTIPLY NAME OUR LIKENESS


RIB SERPENT TREE WIFE WOMAN



God created our world and everything in it. He also made people to live in the world. Complete this crossword about the first man and woman. Look up the Bible verses if you need help.

ACROSS

1.	(3:7)
2.	God said: "And I will put enmity between thee and the woman, and between thy and her"
_	(3:15)
	Adam's bone God used to make Eve. (2:22)
	What Adam and Eve did after they disobeyed God. (3:8)
	To use shoestrings; Michael up his shoes.
	First woman.
14. 15	apple; egg; elephant of life; of the knowledge of good and evil.
10.	
17	(2:9, 17) Cursed because of Adam's sin; another word for ground.
	To liquefy.
	Number of ribs God used to make Eve. (2:21)
	Adam was the first. (2:7)
	God did this on the seventh day. (2:2)
	Abbreviation for road.
27	To listen to and obey; Adam and Eve did notGod's
<u>-</u> 1.	warning.
29	Old-fashioned, slang word for mother.
30	Eve did this before Adam; present tense verb. (3:6)
	First man. (2:19)
	God ed Adam and Eve of the consequences if
50.	they ate of the tree.
35	Eve was the first of this sex.
	Serpent; Satan disguised himself as this.
37	"And the of them both were opened, and they
57.	knew that they were naked." (3:7)
	men and may make the control (and)
	DOWN
^	Where Adam's bone was removed to make Eve.
	Abbreviation of editor.
4.	Another name for Satan.
6	. Adam said, "This is now of my s, and flesh
_	of my flesh." (2:23)
/	. Part of foot that would be bruised. (3:15)



•
also of the tree of life," (3:22)
Christ's blood for everyone's sins.
The way a baby communicates.
First home of Adam and Eve. (2:15)
Cain killed (4:8)
God said to Eve, "In (plural) thou shalt bring forth
children" (3:16)
God the world and everything in it.
God said, "It is not good that the man should be alone; I will
make him an help for him." (2:18)
To express appreciation.
What was on the sword that kept Adam and Eve from the

9. God said, "Now,

tree of life. (3:24)

29. Sex of first human. (1:27)

30. A period of time.

25. Adam gave these to all the animals. (2:19)

32. Man was made on the sixth _____.

28. To disobey or ignore rules; Adam and Eve did this.

he put forth his hand, and take